

Broker Portal Overview sentarahealthplans.com



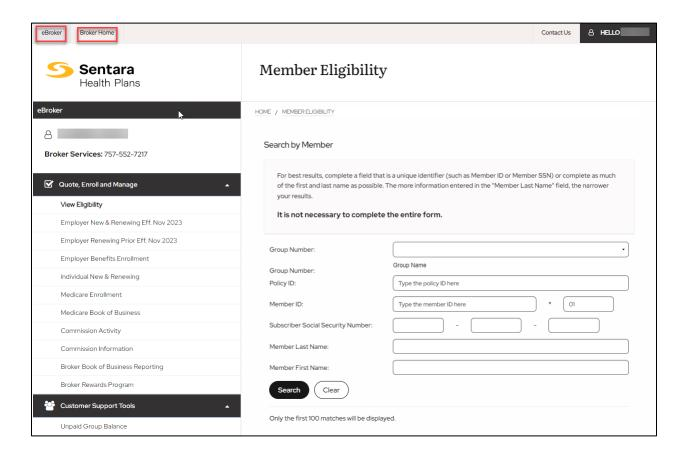
# **Contents**

P	Purpose	3
Y	Your Homepage	
	Employer New Business	5
	Employer Renewals	6
	Employer Benefits Enrollment (e3 Web Enrollment)	7
	Individual New & Renewing	7
	Medicare Enrollment	9
	Medicare Book of Business	10
	Commissions Statement	11
	Commission Activity	12
	Commission Information	13
	Employer Group Reporting (DataPoint)	14
	Broker Book of Business	15
	Broker Rewards Program	16



### **Purpose**

The purpose of this User Guide is to provide an overview of the tools and functions available to you once you log on to the secure side of your broker portal.





## **Your Homepage**

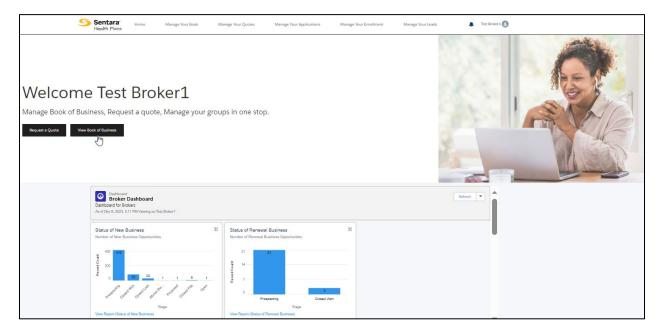
From your eBroker homepage, you can perform the following actions:

- 1. Employer New Business
- 2. Employer Renewals
- 3. Employer Benefits Enrollment (e3 Web Enrollment)
- 4. Individual New & Renewing
- 5. Medicare Enrollment
- 6. Medicare Book of Business
- 7. Commission Activity
- 8. Commission Information
- 9. Employer Group Reporting (DataPoint)
- 10. Broker Book of Business
- 11. Broker Rewards Program



# **Employer New Business**

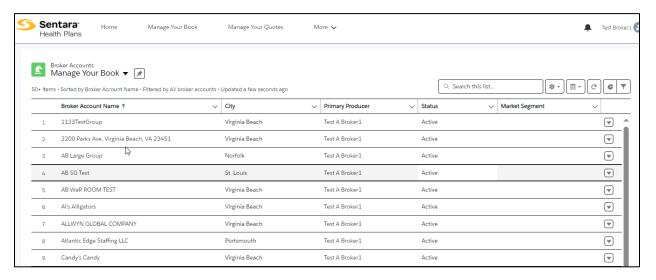
If you sell Employer Business, here you can request a new business quote starting April 10, 2023, track the status of your quote, and view your book of business.





# **Employer Renewals**

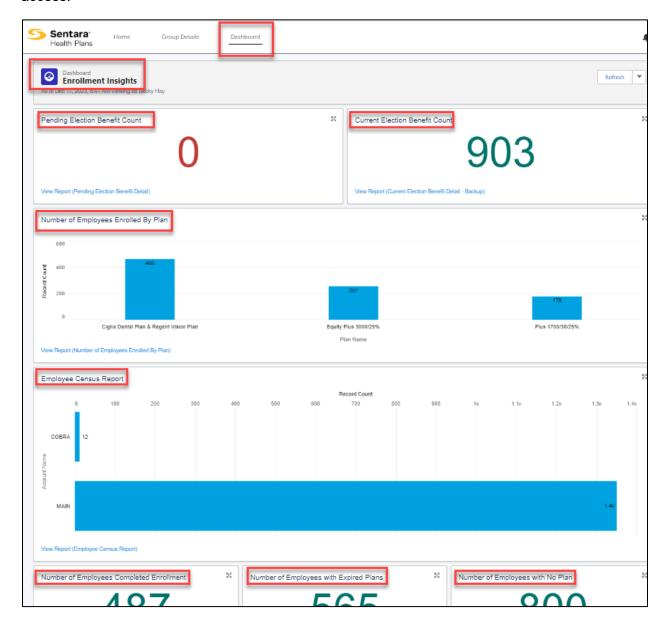
If you sell Employer Business, here you can manage your renewals and complete new business quotes created prior to April 10, 2023.





### **Employer Benefits Enrollment (e3 Web Enrollment)**

If you manage the enrollment for your group, here you are able to view and make changes to member enrollment by clicking Dashboard. This will generate various reports that you can access.



### **Individual New & Renewing**

If you sell Individual Product Plans, here you can request quotes for your clients and manage your communication preferences.



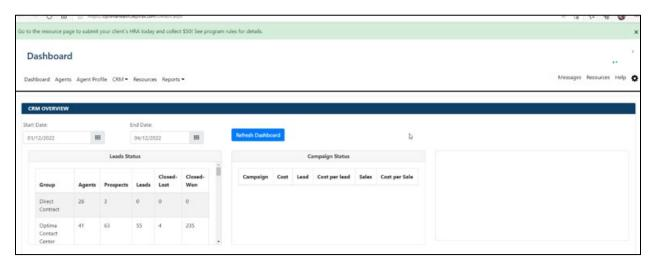




## **Medicare Enrollment**

If you sell Medicare Advantage Plan, you have a Dashboard that shows all of your leads at-a-glance. You can view Products available in a particular zip code and view the benefits for those Products.

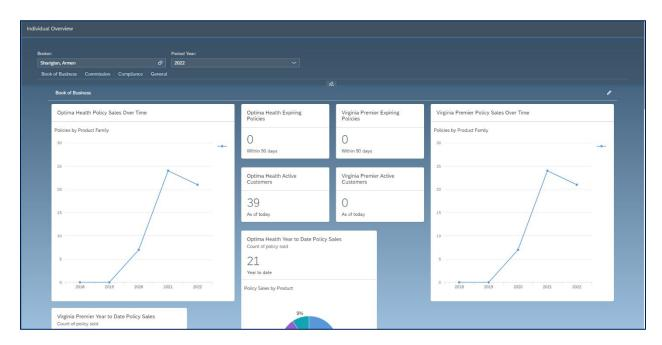
You are also able to view and edit your personal information, view Agents under your Agency, see a comprehensive list of important links and Plan materials. You can also request Plan materials and Brochures be sent directly to you.





## **Medicare Book of Business**

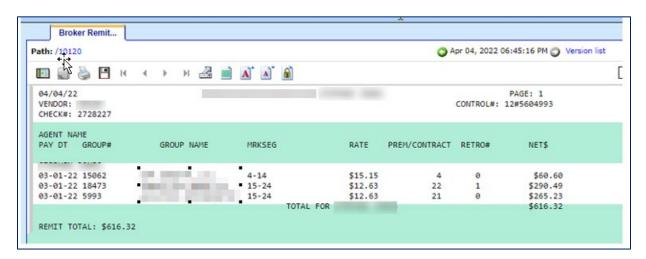
Here you can view your sold Medicare policies.





# **Commissions Statement**

This tool provides access to view your remit that accompanies your commission payment. Please note, you will need to be signed up for Electronic Funds Transfer (EFT) to view these statements.





# **Commission Activity**

This interactive tool allows you to view your recent commission paid amounts as well as two years historical. Your dashboard shows yearly commissions paid to date your quarterly commission trend.





### **Commission Information**

Here you can view the current commission policy statement and guidelines.

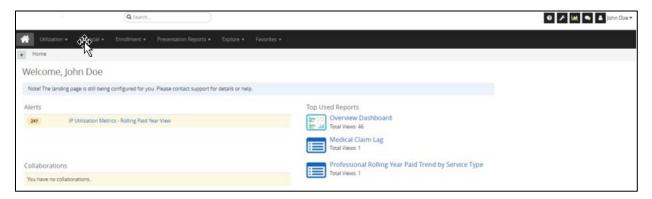




### **Employer Group Reporting (DataPoint)**

Depending on the size of the group, you may have access to this employer group reporting tool that provides access to the latest data, generate reports and a customizable personal reporting dashboard.

Within this tool, you are equipped with a learning library that offers multi-level training resources on the reporting tool also available at **sentarahealthplans.com/needtoknow**.

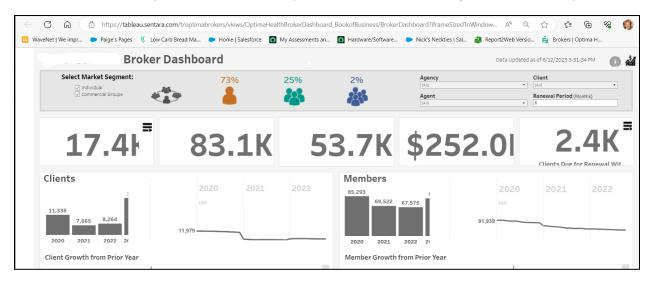




### **Broker Book of Business**

This interactive tool allows you to view your entire book of business or can be filtered by Market Segment or Product.

From the dashboard, you can view a list of your clients and member growth from prior year.





### **Broker Rewards Program**

You can earn points for just selling Sentara Health Plans business. Your points can be used to purchase name-brand merchandise, gift cards and travel. Be sure to opt-in to access your rewards!

